Compact medium speed thick film thermal printhead (8dots / mm) KF2003-GK42A

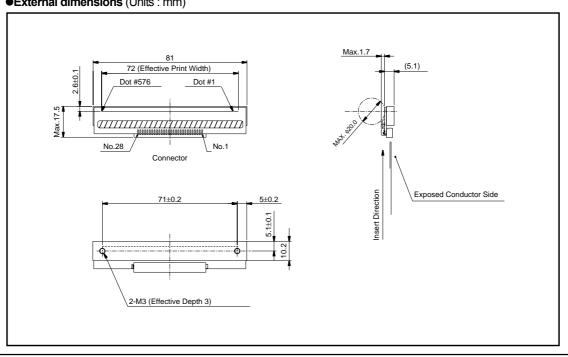
KF2003-GK42A is suitable for devices, such as high-speed POS and label printer applications, that require thermal printheads capable of higher printing rates. Improved power circuit design means that with heavier current it is possible to print at speeds as high as 150 mm/s. The GK Series is the thus ideal for label printers that need high printing rates.

Applications

POS terminals, Label printers, CAT terminals, Multi-purpose small-sized printers

Features

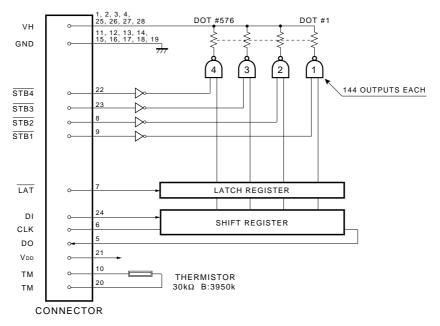
- 1) Using a special compact partial glaze and new heating element structure, achieves high-speed printing at 150 mm/s.
- 2) The use of the newly developed highly-durable conductive protective film has improved countermeasures against static electricity.
- 3) The VH and GND sections of the power circuitry have been strengthened so that heavier current can be applied.
- 4) Ultra small connectors, designed to conform with FFCs, and miniature driver chips have been used. Although the resulting printheads are surprisingly compact and lightweight, they can be used with large platens of up to 20 mm in diameter.
- 5) One rank resistance value of $800\Omega \pm 3\%$ eliminates the inconvenience of rank selection.
- 6) 2-inch, 3-inch and 4-inch series are available.



External dimensions (Units : mm)

Printheads

•Equivalent circuit



Pin assignments

| | | · — | | |
|-----|---------|-----|----|---------|
| No. | Circuit | N | о. | Circuit |
| 1 | VH | 1 | 5 | GND |
| 2 | VH | 1 | 6 | GND |
| 3 | VH | 1 | 7 | GND |
| 4 | VH | 1 | 8 | GND |
| 5 | DO | 1 | 9 | GND |
| 6 | CLK | 2 | 0 | ТМ |
| 7 | LAT | 2 | 1 | Vdd |
| 8 | STB2 | 2 | 2 | STB4 |
| 9 | STB1 | 2 | 3 | STB3 |
| 10 | ТМ | 2 | 4 | DI |
| 11 | GND | 2 | 5 | VH |
| 12 | GND | 2 | 6 | VH |
| 13 | GND | 2 | 7 | VH |
| 14 | GND | 2 | 8 | VH |
| | | | | |

Printheads

Timing chart

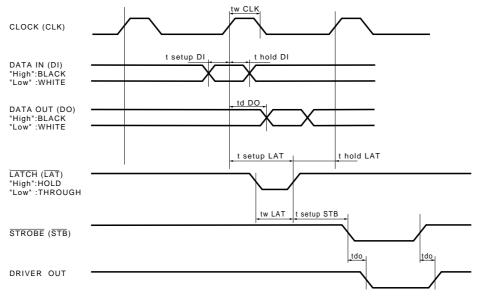


Fig.2

Characteristics

| Parameter | Symbol | Typical | Unit |
|---|--------|----------|-----------|
| Effective printing width | - | 72.0 | mm |
| Dot pitch | - | 0.125 | mm |
| Total dot number | - | 576 | dots |
| Average resistance value | Rave | 800 | Ω |
| Applied voltage | Vн | 24.0 | V |
| Applied power | Po | 0.59 | W/dot |
| Print cycle | SLT | 1.0 | ms |
| Pulse width | Ton | 0.43 | ms |
| Maximum number of dots energized simultaneously | _ | 288 | dots |
| Maximum clock frequency | - | 4 | MHz |
| Maximum roller diameter | _ | φ20.0 | mm |
| Running life / pulse life | _ | 50/5×107 | km/pulses |
| Operating temperature | - | 5~45 | °C |

ROHM

Printheads

•Electrical characteristic curves

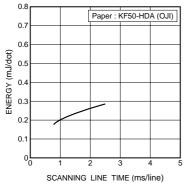


Fig.3 Adaptive speed chart

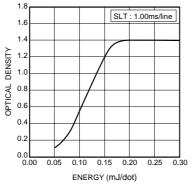


Fig.4 Representative density curve

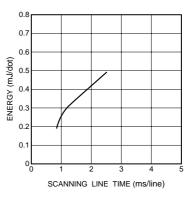


Fig.5 Maximum energy curve

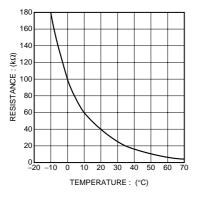


Fig.6 Thermistor curve

ROHM